2-Piece Christmas Puzzles

WWW.MOMENTSWITHMISS.COM



DIRECTIONS:





- 1. Print slides 2-5 on cardstock.
 - 2. Laminate [optional].
 - 3. Cut along dotted lines.
- 4. Mix up pieces and let child complete


each 2-piece puzzle.


OPTIONAL:

Mix up pieces and lay them all face down to play as a memory game.














Graphics used for this activity are from:



